# **LINEAR POSITION SENSOR**

# ILPS-13Z SERIES LINEAR VARIABLE INDUCTIVE POSITION SENSOR


**LVIT Linear Position Sensor** 

#### **FEATURES**

- · Sensing element is wear-free
- Excellent stroke-to-length ratio
- Stroke lengths from 2.5 to 200 mm (0.1 to 8 inches)
- 13 mm (0.5 inch) diameter housing sealed to IP67
- Free core, through-bore design

### **APPLICATIONS**

- Motorsport and Automotive R&D Testing
- Industrial Test Stands
- Factory Automation



## **OVERVIEW**

The HGSI ILPS-13Z series Linear Variable Inductive Transducer (LVIT) Position Sensors with free core, throughbore design are used to monitor and track the linear motion or position of a target. These ruggedized sensors are ideal for use in industrial and laboratory applications including automotive R&D, motorsports, industrial, motion control, medical, military and aerospace.

The inductive coil and spoiler combination is a contactless solution, eliminating the wear and dithering issues commonly experienced with Potentiometer type sensors. The amplifier electronics are contained within the housing, no need for an external signal conditioner. The through-bore design protects the sensor from potential damage in the event of mechanical over stroking.

The ILPS-13Z series sensor is made from industrial duty materials for resistance to dust, water, temperature, shock, and vibration.

### **SPECIFICATIONS**

Analog I/Os: 0 to 3 VDC output (5 to 30 VDC power, ≤20 mA)

0.5 to 4.5 VDC output (8 to 30 VDC power, ≤35 mA) 0 to 5 VDC output (8 to 30 VDC power, ≤35 mA) 0 to 10 VDC output (12 to 30 VDC power, ≤35 mA)

Linearity Error:+/- 0.15% of FSOResolution:0.025% of FSRepeatability:0.025% of FS

**Bandwidth:** 300 Hz update rate (nominal)

Operating Temperature: Voltage Output: -20 to +105°C (-40 to +220°F)

**Temperature Coefficient:**  $\leq +/-0.015\%$  of FS / °C

**Life Expectancy:** > 100 million cycles

Integral Cable: 28 AWG, stranded, FEP insulated, foil shielded, with drain wire, PUR polyurethane outer jacket

Integral Cable Temp Rating: -40 to +85°C (-40 to +185°F)

Shock Rating: 1000g, 11 mS

**Vibration Rating:** 5 to 20 Hz, 0.5 inch p-p; 20 to 2000 Hz, 4.2 g p-p

IP Rating: IEC IP67

Country of Manufacture: Made in the USA



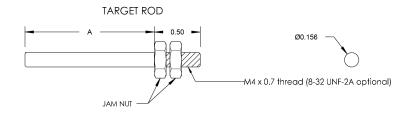




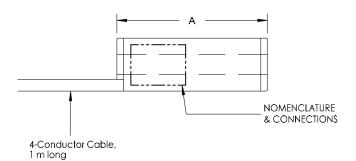


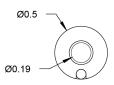
# ILPS-13Z SERIES LINEAR VARIABLE INDUCTIVE POSITION SENSOR

**LVIT Linear Position Sensor** 



# SENSOR





# **WIRING PIN OUT**

	Integral Cable		
DC Power In	Red		
Ground	Black		
Output (Voltage)	Green		
Output (Current)	Green		
SenSet (Calibration)	White		

### **DIMENSIONS**

Measuring Range	Length 'A'		
0.10 inch [2.5 mm]	1.50 inches [38.1 mm]		
0.25 inch [6.4 mm]	1.50 inches [38.1 mm]		
0.50 inch [12.7 mm]	1.50 inches [38.1 mm]		
0.75 inch [19 mm]	1.50 inches [38.1 mm]		
1.0 inch [25 mm]	1.50 inches [38.1 mm]		

Measuring Range	Length 'A'		
2.0 inches [50 mm]	2.50 inches [63.5 mm]		
3.0 inches [75 mm]	3.50 inches [88.9 mm]		
4.0 inches [100 mm]	4.50 inches [114 mm]		
6.0 inches [150 mm]	6.59 inches [167 mm]		
8.0 inches [200 mm]	8.59 inches [218 mm]		

# **ORDERING INFORMATION**

Model	Range	Cable Position	Cable Length	Output	Housing
ILPS-13Z	- 🗆 🗆	- A	- 00	- 🗆 🗆	- S
	2.5 2.5 mm [0.10 inch] 6.4 6.4 mm [0.25 inch] 12.7 12.7 mm [0.50 inch] 019 19 mm [0.75 inch] 025 25 mm [1.0 inch] 050 50 mm [2.0 inches] 075 75 mm [3.0 inches] 100 100 mm [4.0 inches] 150 150 mm [6.0 inches] 200 200 mm [8.0 inches]		<b>00</b> Cable, 1 m	03 0 to 3 VDC 05 0.5 to 4.5 VDC 10 0 to 10 VDC 50 0 to 5 VDC	S Stainless Steel

## **ORDERING EXAMPLE**

ILPS-13Z-050-A-00-10-S: 0 to 50 mm Range, 1 meter Axial Cable, 0 to 10 VDC Output, Stainless Steel







